FALCON **450**G2

AUTOMATIC HARDNESS TESTER

VICKERS, MICRO VICKERS, KNOOP & BRINELL







FALCON **450**G2

Traditional technology reinvented...

The FALCON 450G2 improves conventional hardness testing methods and focuses on eliminating user influence on the test results. The unique force actuator system utilizes an electronically controlled loadcell closed loop system and advanced force sensor technology, with force feedback to achieve absolute accuracy, reliability and repeatability, on each of the forces used for a test.

The innovative software functions of the I-TOUCH™ workflow control, allow file storing, test program setting and storing, limit settings, conversions to other hardness scales, system setup but also convex and concave test settings that contribute to the high reproducibility of test results.



HARDNESS SCALES



VICKERS

0.1gf - 60kgf



KNOOP

100gf - 5kgf



BRINELL

1kgf - 62.5kgf

Select your required test force range...

100gf F	ALCON 450G2 - OPTION 1	31.25kgf	62.5kgf
100gf F	ALCON 450G2 - OPTION 2*		62.5kgf

Upgrade now, later, at any moment, during order or online!

EXTENSION F	31.25kgf - 62.5kgf
-------------	--------------------

^{*} Fixed force range, can not upgrade.

HIGHLIGHTS

- 1 Multi Load Cell, Closed Loop system, no weights
- 2 Configure load range 100gf 62.5kgf, on demand
- 3 Electronic eyepiece, automatic hardness display
- 4 Manual Z- axis handwheel
- i-TOUCH™ powerful tester and function control
- 6 Long working distance objectives
- Optional IMPRESSIONS™ XT automation software
- 8 ABS machine covers prevent damage from falling objects.



TECHNOLOGY

Above the current...

1 6 POSITION PRECISION TURRET

The 6 position turret is supplied as a standard feature on all 450G2 models and allows to install indenters for Vickers, Knoop and Brinell (balls 1mm, 2,5mm & 5mm) testing. The precision mechanics of the motorized turret permit superfast and quiet positioning. Switching between indenter and objective is part of the automated test cycle. The turret offers up to 6 positions, with maximum 2 indenters, and 4 objective positions allowing you to fit all the magnification power for your application.

2 ANALOGUE OR DIGITAL EYEPIECE AND BUILT-IN CAMERA

The FALCON 450G2 can be equipped with a digital eyepiece which can be replaced easily by an analogue eyepiece for educational purposes. An installation of both eyepieces is also possible.

Camera for On SCREEN measurements in combination with the optional IMP IMPRESSIONS $^{\text{m}}$ software system. By accommodating the camera inside the head cover, it is protected against dirt and accidental damage or misalignment.

3 COLLISION DETECTION

To avoid any collision between the work piece and the turret, the turret has an overload protection. So neither the tester nor the workpiece are exposed to any damage.

4 MANUAL XY-STAGES

The FALCON 450G2 is equipped with an adjustable manual stage that can carry up to 60kg or 100kg load, perfectly fitted for quick and easy single test. The IMPRESSIONS™ tester control and workflow software has many advanced positioning functions, from single indent to advanced pattern testing. The onboard controller allows up to 3 axis CNC work piece positioning.

5 6.5" FULL COLOUR HD TOUCH SCREEN, I-TOUCH™

All machine control and process workflow can easily be operated from the 6.5" full-color HD touch screen. Mounted on a table stand, the display with smart Graphical User Interface (GUI), flexible in use, can be located either on the right or left of the machine for right or left handed operators. Due to its tilt function the display can be set up in such a way that either in standing or sitting position, the viewing and operating angle is always ideal.



6 SHOCK RESISTANT ABS MACHINE COVERS

A rock solid frame structure, that can withstand the harshest environment, is covered by shock and damage proof ABS covers. The covers avoid damage to the machines high tech interior and stay in a good condition over the years to come. No dents or paint damage from fallen work pieces. Replacement of the covers, if required at all, is easy and economic.

Innovative software functions

The I-TOUCH™ software provides clever multi-function keys for testing, set-up, storing and uploading of test programs, statistic control and more, making tester operation as easy as it can be. Data export, single or batch readings, with a single press on a button, or just fully automatic after measurement can be stored on a USB stick or transfer by cable to a PC to be imported or evaluated in EXCEL.

Further advanced features include extended statistics, shape correction for convex, concave or ball shaped specimens, hardness conversion to Rockwell, Brinell or Tensile strength according to ASTM E140 and ISO 18625 with different material tables.

There is a table top panel with a adjustable viewing angle or an integrated version imbedded in the testers frame. In all cases, the panel is mounted in a solid robust aluminum frame.

OPERATING COMFORT WITH I-TOUCH

INNOVATIVE SOFTWARE FUNCTIONS





UNMISTAKEN TURRET POSITION





MEASUREMENT OVERVIEW

41.40 um (Lower limit: 490.00





EXPORT FUNCTIONS

OPTIONAL AUTOMATIC INDENT EVALUATION

Indent evaluation software, also referred to as "tester automation", often comes with a high level of complexity, both in setup and in operation. Breaking these rules, IMPRESSIONS™ XT (optional) focuses on fast and simple operation, for a less experienced operator.

A very easy to learn, work flow process but with functionality expected by expert users. IMPRESSIONS™ is optimized for evaluating Macro-Vickers, Micro-Vickers, Knoop & Brinell indents according to ISO, ASTM and JIS standards.

SELECT YOUR INDENT EVALUATION PACKAGE:



1 STANDARD (IMP-PACK2)

IMPRESSIONS™ Software for manual and automatic measurement of Vickers / Knoop & Brinell indents, indent zoom function, automatic illumination adjustment.

*High performance system controller with USB, HDMI, RS-232, WLAN, LAN connectivity. Industrial DVI/HDMI capacitive touch screen, with wireless keyboard and mouse, 11 Mpx HD industrial CCD camera, cable set.

Software features: Full tester configuration & control system, automatic brightness & contrast setting, automatic measurement of Vickers, Knoop and Brinell indents, manual CHD, SHD, NHD testing procedure, Kic measurement, set up and storing of test programs, set up and storing of tester configuration, limits (go/no go), diagrams, advanced report generator

NO INSTALLATION, NO ADDITIONAL PC REQUIRED!"





2 ADVANCED (IMP-PACK3 & IMP-PACK4)


As STANDARD package but offers two options:

IMP-3 has one digital micrometre X-axis that transfers the position of the stage to IMPRESSIONS™, whereas IMP-4 has two digital micrometres that transfer the position of the stage to IMPRESSIONS™.









AUTOMATIC IMAGE EVALUATION

AUTOMATIC MEASUREMENT

Manual positioning of filar lines is no longer required. IMPRESSIONS™ refined measurement algorithms detect indents even on very poor or scratched surfaces and measure the relevant indent dimensions according to standards. Stay in control by switching to manual measure mode and have the option of adjusting measurements by touching the screen or using the mouse. Filar lines can be colored to give the best contrast against the specimen's surface. To assure that measurements meet relevant standards on symmetry, enable the automatic indent check. All hardness values can be converted to other scales according to ISO 18265, ISO 50150, ASTM E140.

ILLUMINATION SETTINGS

IMPRESSIONS™ software automatic illumination system adapts to the correct illumination regardless of the sample surface quality, wherever on the sample, independent from material (steel, carbide, coated or ceramic). Contrast, Brightness and program, can be set automatically for each measurement or controlled manually. Sharpness can be stored with the pre-determined test.

Too bright




Irregular surface



OK



Too dark



Regular surface





Poor surface

Complex, refined algorithms ensure reproducible measurements on different materials and even on scratched and damaged surfaces.

TIME REDUCING SOFTWARE SOLUTIONS...

1

PATTERN EDITOR

The IMPRESSIONS™ pattern editor allows the user to create any number of test patterns with a large number of variable settings. Create test patterns with great precision and freedom. Verify the settings in the preview mode. Drag & drop patterns from one test sample to another sample. Live vision technique over zoom overview camera, no image stitching required.

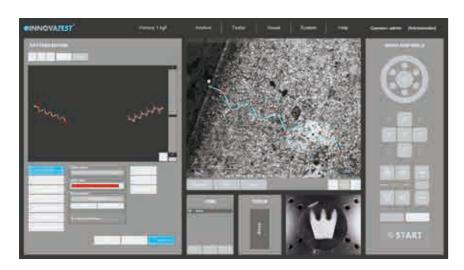


Combine different patterns and even different test forces in one program, and run them fully automatically. All test points can be identified individually or to customer specifications. The label is shown in the test result list and in the test results overview and in the results print out. An important function for sample analyses at the end of a test and in the future for review of previous tests.

2

CHD, SHD, NHD

How do you increase throughput in your lab? Make the most common testing design as easy to set up as possible to perform automatically and still adhere to the applicable standards. CHD/SHD/NHD testing can be started directly from the surface view or from the overview. Additional core points of hardness can be defined separately for NHD measurements.



The distances of test points are automatically set to a minimum distance, following the standard, to assure correct testing is conducted. Time saving test mode "complete all indentations – then evaluate" and "auto-stop" to complete test series as soon as the lower hardness limit has been reached. Report Generator is enhanced with reporting features for this application.

3 WELD INSPECTION (ISO 9015)

This especially developed tool enables you to conduct hardness testing on welded parts or segments according to ISO standard. Setting up the pattern according to the requirements becomes "easy-to-do", due to pre-set test points in the different zones of the weld and automatic correlation between test points. The system will run a fully automatic test procedure and display and record the results accordingly. The Report Generator is enhanced with reporting features for this application.



4 HARDNESS OF SCREW THREAD DECARBONIZED ZONE (ISO898-1)

A specialized software tool of IMPRESSIONS™ allows you to set up and conduct fully automatic testing as per ISO898-1 for screw thread measurement of (de)-carbonized part.



The Report Generator is enhanced with reporting features for this application.

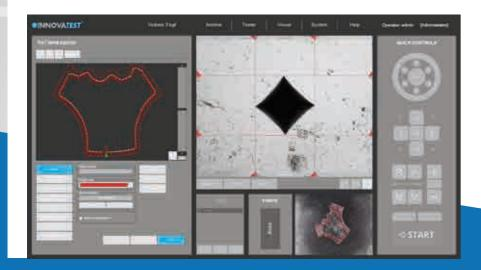
5 EDGE DETECTION

Technology that automatically or at a mouse click recognizes the edge of your sample. This helps to determine and fix the desired starting position for CHD or other pattern testing jobs.



6 AUTOMATIC CONTOUR SCANNING

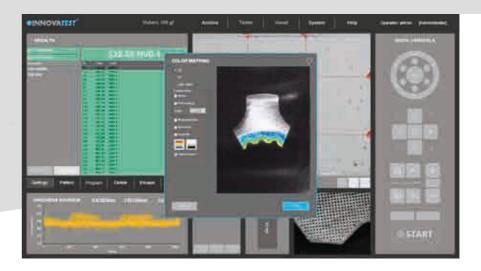
This application scans the entire outline (or partial) area of a sample. The function can be used with an objective by using the overview zoom camera for high speed scanning. The system scans the entire outline defined and stores all relevant data in the test program.



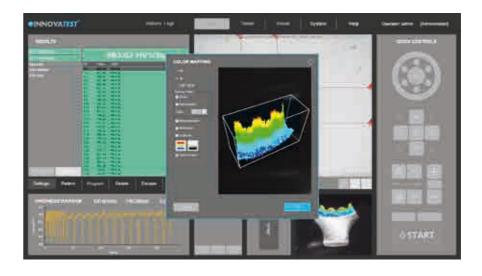
Subsequently, a limitless number of test points can be inserted into the scanned image, or be set at selected distances (offset), relative to the edge. This advanced feature enables the hardness testing procedure to be performed c. An excellent featured combined with 2D or 3D hardness mapping, also known as "plane hardness chart".

7 2D HARDNESS CHART

The application "Plane hardness chart", is also referred to as Color Mapping happens to be the perfect tool for securing the detail of the effective hardness distribution over the total sample cross section of heat treated samples. An important feature in material exploration, weld testing or in damage analysis.



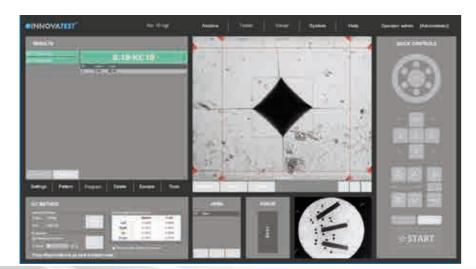
8 3D HARDNESS CHART



In addition to 2D graphic diagrams, the system can also automatically generate 3D diagrams. 2D and 3D hardness charts are included in one application.

9 Kic CRACK MEASUREMENT

For those requiring more in depth knowledge on materials behavior, wishing to study material fracture and fatigue, crack growth can be predicted and measured by using the Kic application.



The software supports Kic crack detection under load with customized Kic result reporting. By way of one or both methods, Palmqvist or Median / Radial, fracture toughness is now a repeatable and reproducible test across multiple operators.

10 SNAPSHOT FUNCTION



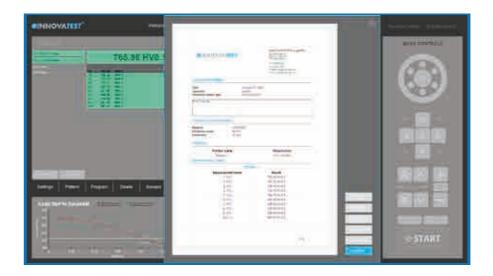
This handy function in IMPRESSIONS™ allows you to make screen captures of the viewing area by way of objective view and/or Overview camera. It gives the opportunity to store such images with comments or to paste them into the report generator for further processing.

11 USER DEFINED PROGRAMS



For repeating jobs, IMPRESSIONS™ utilizes the option of setting up and storing custom test programs. For each task, a "job" can be created. All application specific parameters, such as hardness scale, force, dwell-time, pattern, conversion and the report template are stored in the same program.

12 REPORT GENERATOR




Imagine having a report created for you that includes: Your company name, address, contact information, labeled results related to patterns or sequential, pictures of your optical measurements, stitched images, notes section for each result or pictures, rendition of the pattern performed, overview picture of your pattern on your sample, full statistics, summary of your results, go nogo results, Pass or fail...

All this information or having the ability to only have what you need reported, we call this our Report Configurator. You decide how much or how little you report by PDF or laser printer. We even keep it simple by choosing export to CSV file, to a thumb drive or network file location. Data management at its best!




VARIOUS POSSIBILITIES


The FALCON 450G2 is routinely used for testing materials, components or parts in the aerospace and automotive industry, laboratories for sample evalution or to conduct advanced testing tasks. The shock and damage proof covers protect are high-tech interior of this unique Micro-Macro Vickers machine.













FALCON 450G2

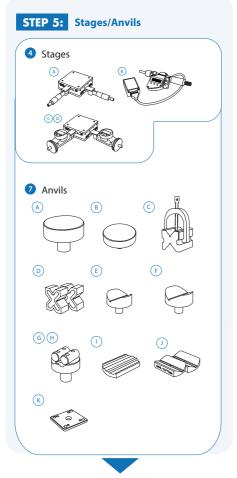
CONFIGURE NOW:

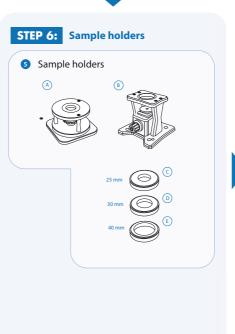


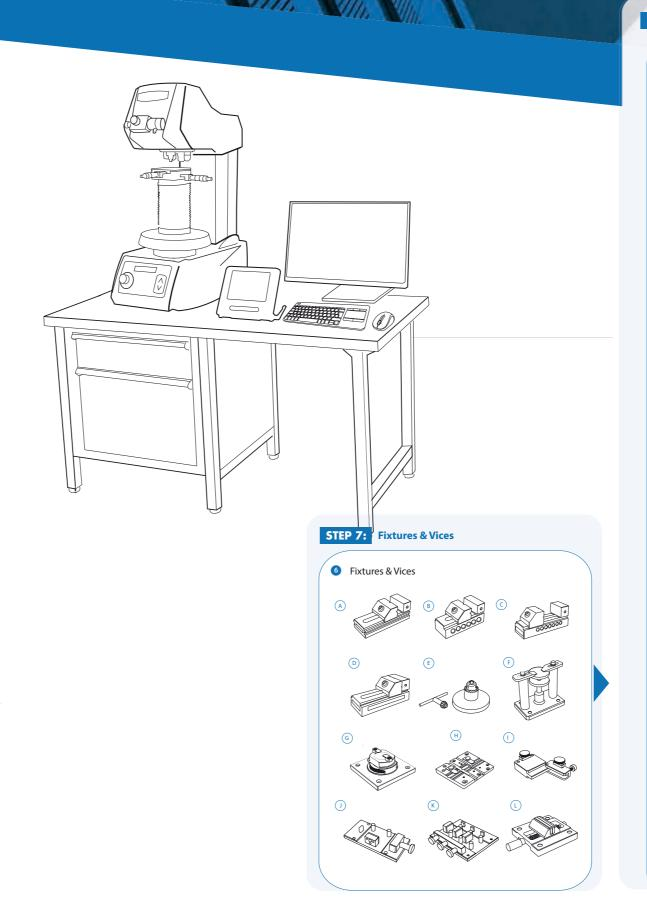


2 Eyepieces

3 Objectives









ORDER DETAILS

FALCON 450G2



FALCON 450G2 Micro hardness tester	FALCON 455G2
OPTION 1: Force range 100gf - 31.25kgf	SLFR450G2O1
OPTION 2: Force range fixed 100gf - 62.5kgf (can not be extended)	SLFF450G2O2
Extension F: Force range extension 31.25kgf - 62.5kgf	SLFRG2F
Indenter actuator post (2nd indenter position) factory installed	FALCON/IP2
Plug & Play prepaired, calibration, sea & airworthy packing in "non coniferous wood" material	P&PSEAPACK10

ACCESSORIES

ACC	ESSORIES				
STEP 3	Indenters				
1	Vickers	A	Micro Vickers Indenter Ø3mm ISO/ASTM certified	UPI/8105	
	Knoop	B	Micro Knoop Indenter Ø3mm ISO/ASTM certified	UPI/8205	
	Brinell	C	Brinell Indenter 1 mm. Includes 1 carbide ball. Ø3 mm. ISO & ASTM certified	UPI/7001	
			Brinell Indenter 2.5mm. Includes 1 carbide ball. Ø3mm. ISO & ASTM certified	UPI/7006	
			Brinell Indenter 5mm. Includes 1 carbide ball. Ø3mm. ISO & ASTM certified	UPI/7011	
STEP 4	Optical				
2	Eyepieces	A	Electronic digital eyepiece with 15x magnification	AS-EYEPIECE/03	
		B	Analogue eyepiece with 15x magnification	AS-EYEPIECE/04	
3	Objectives		5x Long Working Distance (LWD) objective	BM-05-0001	
			10x Long Working Distance (LWD) objective	BM-05-0002	STANDARD
			20x Long Working Distance (LWD) objective	BM-05-0003	STANDARD
			50x Long Working Distance (LWD) objective	BM-05-0004	
			100x Long Working Distance (LWD) objective	BM-05-0005	
STEP 5	Stages/Anvils				
4	Stages	A	Manual X-Y stage with analogue metric micrometers, 100x100mm Displacement: 25x25mm, scale 0.01mm, max load 60kg	UN-XYSTAGE/115	
			Manual X-Y stage with analogue metric micrometers, 100x100mm Displacement: 25x25mm, scale 0.01mm, max load 100kg	UN-XYSTAGE/120	
		B	Digital micrometer,for manual X-Y stage, Displacement: 25mm, resolution 0.001mm	IMP-DIGMIC	* IMP-PACK 3,4
		C	Manual iSMART™ stage, 150x150mm, Displacement: 50x50mm	BM-08-0057	
		D	Digital control unit for Manual iSMART™ stage, 25mm travel	BM-08-0058	
			Digital control unit for Manual iSMART™ stage, 50mm travel	BM-08-0059	
			Fixing bush with flat mounting surface	CM-08-0003	
5	Anvils	A	Flat anvil 60mm	AS3000-19-04	
		B	Flat anvil 80mm	UN-TESTTABLE/002	
		C	V block with bracket 40x40x50mm (LxBxH)	UN-VBLOCK404050	
		D	Steel, cross type, (X) V-block 60x120x100mm 8-90mm pair	UN-CROSSBLOCK01	
		E	V-anvil ø40mm 6-60mm	UN-ANVIL/005	

		(F)	V-anvil ø63mm 10-100mm	UN-ANVIL/006	
		G	Cylindrical V anvil 6-80mm	UN-CVANVIL680	
		H	Spot anvil 5mm	UN-ANVIL/010	
		\sim	•	UN-ANVIL/010	
			Spot anvil 10mm	UN-ANVIL/011	
			Spot anvil 10mm V-Anvil ø80mm 3.3-20mm		
		(K)		UN-ANVIL/040	
			V-Anvil #80mm 15-80mm	UN-ANVIL/045	
		M	V-Anvil ø80mm 23-40mm	UN-ANVIL/050	
		(N)	Anvil for round specimen dia. 6-25,4mm	UN-ANVIL/200	
			Cylindrical V anvil 50-200mm	UN-CVANVIL50200	
			Test table 100x100mm, V grove 20mm wide, 10mm deep	UN-TESTTABLE/040	
			Small V-Anvil 3-20mm requires base plate (Requires Manual/Autom. X-Y stage)	UN-ANVILSV/105	
			Large V-Anvil 20-75mm requires base plate (Requires Manual/Autom. X-Y stage)	UN-ANVILLV/106	
		0	Base plate for V-anvils UN-ANVILSV/105 & UN-ANVILLV/106	UN-VANVILBASEPL	
STEP 6	Sample holders				
6	Sample holders	A	1 position sample holder, for 1 embedded sample, diameter 50mm or 2"	UN-ESH1	
		B	1 position sample holder, for 1 embedded sample, diameter 50mm or 2" with front operation elevator knob	BM-08-0052	
		(c)	1 insert reduction ring 25mm	UN-ESHI25	
		D	1 insert reduction ring 30mm	UN-ESHI30	
		E	1 insert reduction ring 40mm	UN-ESHI40	
			1 insert reduction ring 1"	UN-ESHI1	
			1 insert reduction ring 1 1/4"	UN-ESHI125	
			1 insert reduction ring 1,5"	UN-ESHI15	
STEP 7	Fixtures & vices				
7	Fixtures & vices	A	Polished precision vice with lock down system, jaw width 25mm, opens 20mm	UN-VICE/210	
		B	Polished precision vice with lock down system, jaw width 36mm, opens 42mm	UN-VICE/215	
		(C)	Polished precision vice with lock down system, jaw width 48mm, opens 75mm	UN-VICE/220	
		D	Polished precision vice with lock down system, jaw width 75mm, opens 100mm	UN-VICE/230	
		E	Axle chuck 500 series for cylinder parts, dia. 0.4mm to 5mm	UN-AXLECHUCK	
		F	Universal Clamp & Leveling Device	UN-CLAMP/105	
		G	Thin metal clamp	UN-CLAMP/115	
		\bigcirc	V groove clamp for small round parts dia.0.8-5mm	UN-VGROOVE- CLAMP	
			Wire Testing Fixture for specimen dia. 0.8-3.5mm	UN-WIRE/105	
		J	Small parts vice jaw width 55mm, open 50mm, self centering	UN-VICE/115	
STEP 8	Software				
	Additional software		Manual on-screen measurement	UN-MANM	* IMP-PACK 2,3,4

		Automatic measurement	UN-AUTOM	*	IMP-PACK
		Automatic focussing	UN-AUTOFOC		2,3,4
		Report configurator	UN-REPORTA	*	IMP-PACK
		Snapshot function	UN-SNAPSH	*	2,3,4 IMP-PACK
		Advanced 3 axis coordinate & free style indent pattern configurator, + CHD, SHD, NHD and edge detection, (supports manual & digital	UN-TESTPAT02	*	2,3,4 IMP-PACK 2,3,4
		micrometer stages only)			
		KiC crack detection under load. Palmqvist & Median / Radial fracture toughness	UN-CRKPAR	*	IMP-PACK 2,3,4
		Drawing and measuring (distance & angles) application	UN-DRMEAS	*	IMP-PACK 2,3,4
		Automatic edge detection	UN-EDGEDTC	*	IMP-PACK 2,3,4
		User level management	UN-LEVMAN	*	IMP-PACK 2,3,4
		CHD, SHD, NHD configurator & graphic interface for analogue and digital micro meter stage only (not including full pattern editor)	UN-MCHD	*	IMP-PACK 2,3
		Q-DAS Certified connectivity protocol	UN-QDAS	*	IMP-PACK 2,3,4
		Advanced 3-axis communication protocol for robotic systems	UN-REMC		-
		ISO bullets casings pattern configurator and reporting system	UN-SHELLCONF		-
		Artificial Intelligence Deep Learning Brinell module	UN-AIDLB01		-
Connectivity Plus		Bluetooth connectivity	UN-BTADAPT		
		Wireless system Keyboard & wireless mouse	UN-SKBSET		
		Utility software; Import test results in MS applications like Excel	UN-SW/905		
Machine stands	A	Cabinet test table with drawer for hardness testers 71x75x80cm	UN-STAND/960		
	B	Cabinet test table with drawer for hardness testers 150x75x80cm	UN-STAND/965		
		Seaworthy packing box for 950/960	PACK/100		
		Seaworthy packing box for 965	PACK/200		
Vibration isolation stage		Passive vibration isolation stage, broad spectrum	UN-AVS-150		
Printer		Laser Printer	UN-PRINT		
Machine cover		Machine cover 350x550x770mm	UN-COVER1		
ISO 17025 UKAS		UKAS EN ISO 17025 Direct/Indirect calibration report	CCERTFEE/UKAS		
ISO 17025 UKAS ISO / ASTM Calibration		BRINELL direct and indirect calibration & certification, traceable, in compliance with ISO & ASTM, NADCAP. Flat fee for selected common scales, per scale.	CCERTUKAS/1B		
ISO 17025 UKAS ISO / ASTM Calibration		VICKERS direct and indirect calibration & certification, traceable, in compliance with ISO & ASTM, NADCAP. Flat fee for selected common scales, per scale.	CCERTUKAS//1V		
ISO 17025 UKAS ISO / ASTM Calibration		KNOOP direct and indirect calibration & certification, traceable, in compliance with ISO & ASTM, NADCAP. Flat fee for selected common scales, per scale.	CCERTUKAS/1K		

^{*} Available in combination with mentioned IMP-PACK.

SOFTWARE PACKS

GUI: Full tester & configuration control, 3 simultaneous conversions to other hardness scales, limit settings, color indication for measuring results, results list with highlighted in and out of limit values, graphics engine to display turret positions and indenter positions, test force progress bar.	STANDARD	
Full tester configuration & control system, automatic brightness & contrast setting, automatic measurement of Vickers, Knoop and Brinell indents, manual CHD, SHD, NHD testing procedure, Kic measurement, set up and storing of test programs, set up and storing of tester configuration, limits (go/no go), diagrams, advanced report generator with editor. NO INSTALLATION, NO ADDITIONAL PC REQUIRED!	400G2/IMP-PACK2	
Full tester configuration & control system, automatic brightness & contrast setting, automatic measurement of Vickers, Knoop and Brinell indents, manual CHD, SHD, NHD testing procedure, Kic measurement, set up and storing of test programs, set up and storing of tester configuration, limits (go/no go), diagrams, advanced report generator with editor. NO INSTALLATION, NO ADDITIONAL PC REQUIRED!	400G2/IMP-PACK3	
Full tester configuration & control system, automatic brightness & contrast setting, automatic measurement of Vickers, Knoop and Brinell indents, manual CHD, SHD, NHD testing procedure, Kic measurement, set up and storing of test programs, set up and storing of tester configuration, limits (go/no go), diagrams, advanced report generator with editor. NO INSTALLATION, NO ADDITIONAL PC REQUIRED!	400G2/IMP-PACK4	

ACCESSORIES



OBJECTIVES





AS-EYEPIECE/04



10x Long Working Distance objective



50x Long Working Distance objective



100x Long Working Distance objective



20x Long Working Distance objective

INDENTERS



1mm Carbide Ball Indenter Ø3mm







Micro Vickers Indenter Ø3mm

E

STAGES





(C) (D)

BM-08-0057 BM-08-0058 BM-08-0059

ANVILS

E

AS3000-19-04

UN-ANVIL/005

UN-ANVILSV/106



UN-TESTTABLE/002

UN-ANVIL/006







UN-VBLOCK404050

UN-CROSSBLOCK01





UN-CVANVIL680

UN-ANVILSV/105

UN-CVANVIL50200

UN-VANVILBASEPL

FIXTURES & VICES













UN-VGROOVE- CLAMP

UN-AXLECHUCK

(E)

UN-CLAMP/115 (K)



UN-WIRE/105

UN-JOMFIX1

UN-JOMFIX3

UN/VICE115

SAMPLE HOLDERS

MACHINE STANDS



















SPECIFICATIONS

HARDNESS SCALES



VICKERS ISO 6507 ASTM E384, E92 JIS B 7725	HV0.1 HV0.2 HV0.3 HV0.5 HV1 HV2.5 HV3 HV4 HV5 HV10 HV20 HV25 HV30 HV40 HV50 HV60
KNOOP ISO 4545 ASTM E92 JIS Z 2251	HK0.1 HK0.2 HK0.3 HK0.5 HK1 HK2 HK2.5 HK3 HK4 HK5
BRINELL ISO 6506, ASTM E10 JIS Z 2243	HBW1/1 HBW1/1.25 HBW1/2.5 HBW1/5 HBW1/10 HBW1/30 HBW1/31.25 HBW2.5/6.25 HBW2.5/7.8125 HBW2.5/15.625 HBW2.5/31.25 HBW2.5/62.5 HBW5/25 HBW5/31.25 HBW 5/62.5
CONVERSIONS	Conversion to other hardness scales according to ASTM E140, ISO 18265, GB/T 1172

TEST FORCE



Force application	Multi-load cell, closed loop, force feedback system
Test forces	100gf – 62.5kgf
Force range	FALCON 450G2 100gf – 62.5kgf
Test force tolerance	< 0.5% for all test forces
Dwell time settings	Default 10 seconds, user defined.

TURRET



Motorized turret	Ultra-fast, 6 position turret, 2 indenter positions, 4 objective positions
Objectives	Long working distance 5x, 10x, 20x, 50x,100x
Indenters	Certified indenters (ISO/ASTM) available at choice
Eyepiece	Analogue eyepiece with 15x magnification
	Electronic digital eyepiece with 15x magnification
Camera	11 Mpx

SYSTEM



Electronic system	High performance embedded electronics system running I-TOUCH™ firmware
Screen(s)	6.5" display, 27" LCD screen (IMP-PACK)
Display resolution	0.1 HV, HK, 0.5 HB
Statistics	Total test, max, min, average, range, standard deviation, All in real time after each test
Hardness conversion	Rockwell, Rockwell Superficial, Vickers, Brinell, Knoop, Leeb & Tensile
Software	I-TOUCH™ firmware, workflow system & tester control IMPRESSIONS™ V4, workflow system & tester control (IMP-PACK)
Data output	USB
Connectivity	USB-2
Printer	A4, A3 full color laser printer (optional)

GENERAL



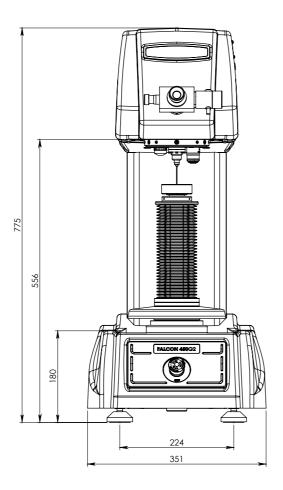
Machine dimension	528mm x 351mm x 775mm
Workpiece accommodation	260mm (H) x 170mm (D)
Machine weight	86 kg
Power supply	100VAC to 240VAC, 50/60Hz, single phase
Operating temperature	10°C to 35°C
Noise	< 70 db(A)
Power consumption	75W
Humidity	10% to 90%, non-condensing

TECHNICAL DRAWINGS

(209) (209) (88) (352,5) (528)

All dimensions in these drawings are in mm, approximate. Working heights and or workpiece accommodation varies depending on the stages and stage accessories used.

Please contact our sales department for more details.



OTHER MODELS IN THE FALCON RANGE



FALCON 400G2

Load Cell, Closed loop Micro/Macro Vickers, Knoop & Brinell Hardness testers With fine adjustable Z-axis side handwheel See brochure B22F400G2/XX



FALCON 500G2

Multi Load Cell, closed loop Fully automatic, free to configure Micro/Macro Vickers, Knoop & Brinell Hardness testers. With ball screw motorized Z-axis See brochure B22F500G2/XX



FALCON 600G2

Multi Load Cell, closed loop Fully automatic, free to configure Micro/Macro Vickers, Knoop & Brinell Hardness testers. With ball screw motorized Z-axis See brochure B22F600G2/XX



FALCON 5000G2

Multi Load Cell, closed loop Fully automatic, 8 position turret, laser postioning. Micro/Macro Vickers, Knoop & Brinell Hardness testers. Descending test head, fixed work piece position See brochure B22F5000G2/XX Changes in products and/ or product specifications can emerge due to new technologies and continuous development.

We reserve the right to change or modify specifications of the products without prior notice. We recommend you to contact our sales office for up-to-date information.

Brochure B22F450G2/02/EN

EUROPE

INNOVATEST Deutschland GmbH. Sales & Service

Phone: +49 245 670 59 500 info@innovatest-deutschland.com www.innovatest-deutschland.com

INNOVATEST France SARL Sales & Service

Phone: +33 1 848 88038 commercial@innovatest-france.com www.innovatest-france.com

INNOVATEST UK Ltd. Sales & Service

Phone: +44 (0) 121 824 4775 info@innovatest-uk.com www.innovatest-uk.com

INNOVATEST Polska sp. z.o.o Sales & Service

Phone: +48 697 099 826 info@innovatest-polska.pl www.innovatest-poland.com

MIDDLE EAST

INNOVATEST Middle East LLC Sales & Service

Phone: +971 56 372 6114 info@innovatest-mideast.com www.innovatest-mideast.com

NORTH-AMERICA

INNOVATEST USA Inc. Sales & Service

Phone: +1 267 317 4300 info@innovatest-usa.com www.innovatest-usa.com

ASIA

INNOVATEST Shanghai Co,. Ltd. Sales & Service

Phone: +86 21 60906200 Fax: +86 21 60912595 info@innovatest-shanghai.com www.innovatest-shanghai.com

INNOVATEST Japan Co., Ltd. Sales & Service

Phone: +81 3 3527 3092 Fax: +81 3 3527 3093 info@innovatest-japan.com www.innovatest-japan.com

INNOVATEST South East Asia Sales & Service

Phone: +65 6451 1123 Fax: +65 6452 1011 info@innovatest-singapore.com www.innovatest-singapore.com

